ORIGINAL ARTICLE



Can Tanzania's adaptation measures prevent future maize yield decline? A simulation study from Singida region

Johanna Volk¹ · Christoph Gornott^{2,3} · Stefan Sieber^{4,5} · Marcos Alberto Lana⁶

Received: 31 January 2021 / Accepted: 10 July 2021 / Published online: 27 September 2021 © The Author(s) 2021

Abstract

Cereal crop production in sub-Saharan Africa has not achieved the much-needed increase in yields to foster economic development and food security. Maize yields in the region's semi-arid agroecosystems are constrained by highly variable rainfall, which may be worsened by climate change. Thus, the Tanzanian government has prioritized agriculture as an adaptation sector in its intended nationally determined contribution, and crop management adjustments as a key investment area in its Agricultural Sector Development Programme. In this study, we investigated how future changes in maize yields under different climate scenarios can be countered by regional adjusted crop management and cultivar adaptation strategies. A crop model was used to simulate maize yields in the Singida region of Tanzania for the baseline period 1980–2012 and under three future climate projections for 2020–2060 and 2061–2099. Adaptation strategies to improve yields were full irrigation, deficit irrigation, mulch and nitrogen addition and another cultivar. According to our model results, increase in temperature is the main driver of future maize yield decline. Increased respiration and phenological development were associated with lower maize yields of 16% in 2020–2060 and 20% in 2061–2099 compared to the 1980–2012 baseline. Surprisingly, none of the management strategies significantly improved yields; however, a different maize variety that was tested as an alternative coping strategy performed better. This study suggests that investment in accessibility of improved varieties and investigation of maize traits that have the potential to perform well in a warmer future are better suited for sustaining maize production in the semi-arid region than adjustments in crop management.

Keywords Maize · Climate change · Adaptation · Model · Tanzania · NDC

Communicated by Woonsup Choi

☐ Johanna Volk johanna.volk@uni-hohenheim.de

Christoph Gornott gornott@pik-potsdam.de

Stefan Sieber stefan.sieber@zalf.de

Marcos Alberto Lana marcos.lana@slu.se

- Department of Management of Crop Water Stress in the Tropics and Subtropics, Faculty of Agricultural Sciences, University of Hohenheim, Stuttgart, Germany
- Department of Agroecosystem Analysis and Modelling, Faculty of Organic Agricultural Sciences, University of Kassel, Kassel, Germany

- Potsdam Institute for Climate Impact Research (PIK), Member of the Leibniz Association, Potsdam, Germany
- ⁴ Leibniz Centre for Agricultural Landscape Research, Müncheberg, Germany
- Department of Agricultural Economics, Faculty of Life Sciences, Humboldt University of Berlin, Berlin, Germany
- Department of Crop Production Ecology, Faculty of Natural Resources and Agricultural Sciences, Swedish University of Agricultural Sciences (SLU), Uppsala, Sweden



Introduction

Smallholder agriculture is vital for the provision of food and incomes for people in sub-Saharan Africa (Cooper et al. 2008; OECD/FAO 2016). Crop farming dominated by cereal production is an important component of food availability, which, in turn, is crucial for food security, poverty reduction and economic development (FAO 2006; Diao et al. 2010; Macauley and Ramadjita 2015). In particular in semi-arid agroecosystems, smallholder farmers suffer considerable production shortfalls due to unreliable rainfall, lack of irrigation infrastructure and low soil fertility (Cooper et al. 2008; Burney et al. 2013; Hillocks 2014).

In Tanzania, crop production accounts for 32% of the country's gross domestic product (The World Bank 2018) and is dominated by maize (Zea Mays L.) (Thurlow and Wobst 2003), a staple food supplying up to 33% of people's daily caloric consumption (USAID 2010; Pauw and Thurlow 2011). Maize production in the country is nearly exclusively rain-fed as only 3% of the total planted area is irrigated (URT 2016). Thus, maize production is highly dependent on weather conditions, which hampers a reliable prediction (Gowing et al. 2003; Rowhani et al. 2011). Therefore, climate change has been identified as a threat to Tanzania's maize production due to associated increases in temperature and changes in rainfall patterns (Adhikari et al. 2015; Rao et al. 2015). Consequently, current maize yields are projected to decline at local level by up to 37% by 2050 (Arndt et al. 2012; Msongaleli et al. 2015).

In response to projected yield declines, Tanzania lists adaptation strategies in the agriculture sector as a priority in its intended nationally determined contribution (INDC) (URT 2015). The nationally determined contribution (NDC) is the outlines of the 2015 Paris Climate Agreement signatories for their post-2020 mitigation and adaptation action (UNFCCC 2019). Two of the four contributions in the agricultural sector Tanzania is planning to implement are: (a) upscaling the level of improvement of agricultural land and water management and (b) increasing yields through, amongst other measures, climate smart agriculture (CSA) (URT 2015).

These contributions are echoed in Tanzania's Agricultural Sector Development Programme that has entered into its second phase (ASDP II) from 2017/18 to 2027/28 (URT 2017a). Irrigation infrastructure development and promotion of conservation agriculture (CA) and CSA are listed as priority investment areas to support the agricultural sector to counter climate change impacts. One cornerstone of conservation in smallholder agriculture is covering soil with mulching material (Shetto and Owenya 2007), a measure that is also part of Tanzania's Climate-Smart Agriculture Guideline (URT 2017b). However, there is a

lack of information on how the suggested future adaptation options might influence maize production at regional level. Tanzania has various climatic regions, soils and growing conditions (Hecklau 1978; Chorowicz 2005; Thornton et al. 2010). Thus, the national adaptation guidelines must be tested and adapted mainly at regional level.

One effective tool for analysing future growing conditions and potential adaptation measures are crop simulation models (CSMs) coupled with climate projections. CSMs are used to estimate agricultural production as a function of weather parameters, soil conditions and crop management (Murthy 2004). Considering the anticipated decline in cereal production in Tanzania due to climate change, crop models can be used to study the sensitivity of agricultural systems to changes in climate conditions. They can also be used to study effects on future production and benefits of adaptation/management measures (Thorburn et al. 2015) by linking them to climate projections (Fischer et al. 2005). For example, a commonly used CSM for maize is the Crop-Environment-Resource-Synthesis (CERES) maize module (Jones et al. 1986), which is part of the well-established Decision Support System for Agrotechnology Transfer (DSSAT) (Jones et al. 2003).

On the other hand, as atmospheric concentrations of carbon dioxide are set to drive future climatic conditions, climate projections consider scenarios of varying emission levels on general circulation models (GCMs) (Pachauri and Meyer 2014). Scenarios indicating different emission levels are called representative concentration pathways (RCPs) (Moss et al. 2010). All GCMs project a warmer climate for the East African region in the twenty-first century, but rainfall projections are highly uncertain. Most models project that changes in rainfall amounts will not surpass those from the past century, whereas others indicate increases and decreases in mean annual rainfall (Hulme et al. 2001; Washington and Pearce 2012; Niang et al. 2014).

A climate change adaptation policy is needed for Tanzania where rain-fed maize production is widely practised. But there is limited information in relevant regions to guide decision-making before the allocation of scarce financial resources for adaptation, with consequences on food security. The Singida region in Tanzania is a suitable test case as maize production occurs on more than 33% of the total cultivated area (URT 2012), and maize is a priority crop for investments under the ASDP II (URT 2017a).

In this study, we are interested in understanding future changes in maize yields using the DSSAT CERES model under current and future climate scenarios (i.e., output from five GCMs under three RCPs) and for alternative crop management measures and cultivar adaptation options in Singida. We aim to give insights about potential physiological and phenological mechanisms by evaluating several plant stress parameters including water and nitrogen. Specifically, our objectives are to (a) identify patterns and trends of mean temperature and precipitation in



climate projections for 2020–2060 and 2061–2099, and compare them with the maize growing season of the 1980–2012 baseline period; (b) use a calibrated and validated crop model to project maize yields under future climate conditions for Singida; (c) use crop model output data to make conclusion about potential yield-reducing mechanisms; (d) investigate the effect of management and cultivar adaptation on future maize yields; and (e) give recommendations on potential adaptation strategies.

Methodology

Study area

The study area is situated in the north of Singida region in Tanzania within latitude 3° 5′ to 5° 5′ South and longitude

33° 9′ to 35° 3′ East and encompasses the five districts of Mkalama, Iramba, Singida Rural, Singida Urban and Ikungi (Fig. 1). The region occupies the northern part of the Central Plateau, which lies between the two branches of the East African rift system and has an elevation of 1200–1500 m above sea level (Chorowicz 2005; URT 2017d).

Climatically, Singida lies in the semi-arid Central Tanzania (Hecklau 1978; Lema and Majule 2009) with annual rainfall ranging 500–800 mm in a unimodal rainy season from October to May, which is interrupted by a dry season from June to September (Basalirwa et al. 1999; URT 2017d). Mean monthly temperatures and rainfall in the study area during the growing seasons of 1980–2012 (baseline) are shown in Fig. 2. Mean cumulative rain is 693 mm and mean average temperature is 23 °C.

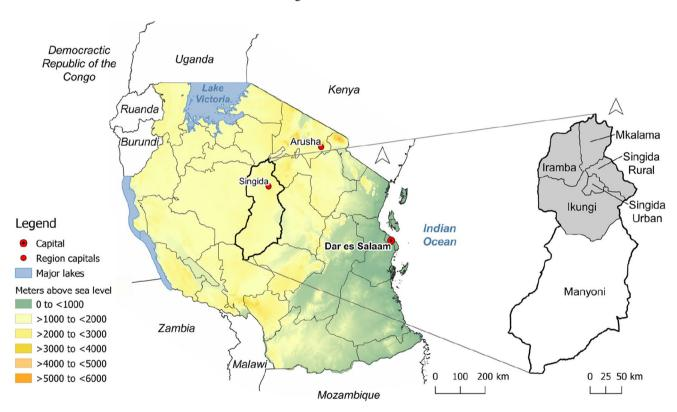
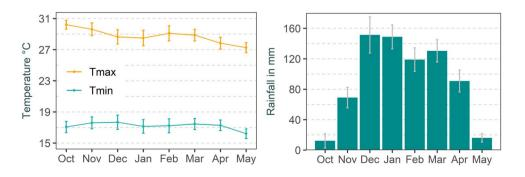


Fig. 1 Location of study area

Fig. 2 Mean monthly temperatures and rainfall in the study area during the 1980–2012 growing season with 95% confidence intervals (data source: WFDEI (Weedon et al. 2014))





Most of the annual cropland is concentrated in the northern part of the Central Plateau; thus, we focus our study on the five northern districts (Fig. 1). This information on the region's potential cropland area was derived from a 30-m resolution land cover map (RCMRD 2015).

The soil in the study area is dominated by Cambisols and Vertisols (Dijkshoorn and van Engelen 2003). Cambisols of the (sub-)tropics are suitable for agricultural use due to high mineral content and good nutrient storage capacity (URT 2006; Zech et al. 2014), but Vertisols are limited by a narrow soil moisture range (Zech et al. 2014; FAO 2015).

Crop model

Climate and soil data

Climate data for the crop simulation at daily resolution were obtained from the WFDEI dataset for the baseline period (Weedon et al. 2014), while future climate data was based on projections. For the baseline 1980–2012, average monthly minimum and maximum temperatures and rainfall and mean cumulative rainfall were calculated.

Daily future climate data at a spatial resolution of $0.5^{\circ} \times 0.5^{\circ}$ (~ 50 km) derived from the Intersectoral Impact Model Intercomparison Projects (ISI-MIP), a bias corrected database (Hempel et al. 2013; Warszwaski et al. 2014), were obtained for three RCP scenarios (i.e., RCP 2.6 as low, RCP 4.5 as medium and RCP 8.5 as high emission scenario). The RCPs define temporal targets of radiative forcing (i.e., the change in the balance between incoming and outgoing radiation to the atmosphere caused by changes in greenhouse gas concentrations) up to the year 2100 (Moss et al. 2010). Daily RCP data contained eleven parameters for the time span of 1950 to 2099 that were derived from five GCMs: GFDL-ESM2M (Dunne et al. 2013), HadGEM2-ES (Jones et al. 2011), IPSL-CM5A-LR (Hourdin et al. 2013), MIROC-ESM-CHEM (Watanabe et al. 2011) and NorESM1-M (Iversen et al. 2013).

For the future scenarios, ensembles were created by averaging minimum and maximum temperatures (T_{min} and T_{max}) and precipitation data of all GCMs for each of the three RCPs to account for the range uncertainties of individual models (Randall et al. 2007; Luhunga 2017). The data were split into two time periods: 2020–2060 and 2061–2099.

Soil data for the crop simulation model were taken from the global high-resolution soil profile database for crop modelling applications at $0.1^{\circ} \times 0.1^{\circ}$ (~10 km) resolution (Han et al. 2015). Each grid profile contains information on twelve soil parameters per soil layer, e.g. organic carbon, cation exchange capacity and wilting point. Grids were combined

to generate polygons with unique combinations of soil and weather.

Yield data and adaptation options

Maize yields for past and future climate as well as effects of different adaptation options were simulated in DSSAT version 4.7 (Hoogenboom et al. 2017). The crop simulation model used for estimating yields was CERES maize (Jones et al. 1986).

Maize yield simulations were run for years 1980–2012 to obtain the baseline and for the period of 2020-2099 under future RCP scenarios. The model was run for each combination of GCM and RCP; yield and other data were aggregated afterwards. The beginning of maize simulations was set for 3 months before the planting date to obtain a more realistic measure of the soil water balance at sowing (Lana et al. 2017). All planting dates were set for the 15th of December. Seeds were sown in rows at 75-cm spacing, 5 cm of depth, yielding a density of three plants per m². We use in the model the H612 cultivar, a single-cross hybrid first released in Kenya and a popular maize variety in Tanzania (Johnson et al. 1980; Mfwango et al. 2018), already validated in DSSAT (Gude 2016; Mfwango et al. 2018). The model was calibrated by comparing the model output for the 1980–2012 yield baseline with available observed maize yields in the research area (URT 2004, 2005, 2010, 2017c). Five kilogramme of nitrogen per hectare was set to be broadcasted and incorporated at 10-cm depth as the common management practice by smallholder farmers includes minimum use of fertilizer and no irrigation (URT 2012; Mourice et al. 2014; Msongaleli et al. 2015). Thus, the model did not include irrigation. Finally, the harvest dates were set 2 weeks after physiological maturity of maize as calculated by the model. The yield output of each polygon for the future periods under the five GCMs was averaged for each RCP and divided into the two time periods of 2020-2060 and 2061-2099.

To test four adaptation options for maize under future climate as projected by the GCMs, the management input was modified to simulate deficit irrigation (DI), full irrigation (FI), mulching (MU) and increased nitrogen fertilization (15 N). First, for deficit irrigation, the total irrigation amount was set at 20% of average rainfall during the maize growing period of the 1980–2012 baseline, resulting in a total supplementary irrigation amount of 93 mm. Deficit or supplementary irrigation scheduling is often done according to threshold values such as percentage of soil water content or crop evapotranspiration (Ezekiel and Igbadun 2018; Sharda et al. 2019); however, a growth stage-based scheduling was chosen as this approach can be easily applied onfarm in Tanzania (Eyshi Rezaei and Gaiser 2017). Because it is widely known that water stress during the reproductive



growth stages of maize, especially the flowering stage from tassling to silking, has a negative effect on yield (Igbadun et al. 2008; Comas et al. 2019), it is common for supplementary or deficit irrigation to allocate more of the available irrigation water to the reproductive stage, and to do so in shorter intervals (Moradi et al. 2013; Eyshi Rezaei and Gaiser 2017; Greaves and Wang 2017). Thus, a 20:80 split of irrigation water between the vegetative and reproductive stages was chosen (Saseendran et al. 2008). The irrigation interval was set at 10 days in the vegetative growth stages and 5 days in the reproductive growth stages, resulting in 9.3 mm applied at ten irrigation events. Nevertheless, no irrigation was applied during the first 24 days after sowing (DAS) as suggested by Greaves and Wang (2017), as sowing is done in accordance with the beginning of the rainy season.

Second, full irrigation with automatic irrigation scheduling based on soil water depletion was applied to simulate a scenario without water stress. Automatic irrigation was adopted starting when 50% of the crop available water in the upper 0.3 m of the soil profile was depleted. This resulted in an average of a single irrigation event (minimum 0, maximum 17 events) of 23.5 mm across time periods and RCPs. Furrow irrigation was chosen for both deficit and full irrigation as a low-cost technique (Sepaskhah and Afshar-Chamanabad 2002) with the application efficiency set at 60% (Brouwer et al. 1989).

Third, mulching with crop residues to improve yields was tested. Nevertheless, this is not widely practised in Tanzania because crop residue is often left for livestock herds to graze or removed from the field by burning (Shetto and Owenya 2007). However, studies show that this measure has a high potential for climate change adaptation in reducing soil evaporation and temperature and releasing nutrients through decomposition (Qin et al. 2015; Liu et al. 2017). For the future simulations, 3000 kg per hectare of dry matter maize residue (Shemdoe et al. 2009) was set to be applied at planting, as suggested by Corbeels et al. (2016). The residue nutrient concentration levels of 0.66% nitrogen, 0.07% phosphate and 0.30% potassium were adopted from Bidogeza et al. (2012).

Last, to simulate increased nitrogen fertilization, the amount was tripled to 15 kg nitrogen per hectare at unchanged application method. Furthermore, we tested whether a different cultivar would better perform under future climate. Therefore, the *Situka* cultivar was chosen, an open-pollinated maize variety with early maturity, tolerance to low nitrogen levels and a yield potential of 4–6 tons per hectare (Mourice et al. 2014; Msongaleli et al. 2015). *Situka* has been calibrated and validated for Tanzanian field conditions (Mourice et al. 2014; Lana et al. 2017).

Stress parameters and days to harvest

To explore the physiological and phenological processes potentially triggered by climate change, daily data on water stress, excess water stress and nitrogen stress were extracted from the DSSAT output and evaluated for the two future periods under baseline management settings. The same was done for the number of days to harvest, where the future periods and the baseline were compared.

Statistical analysis

Climate and yield data were analysed in 'R' (R Core Team 2017). In preparation for trend analysis, rainfall and T_{min}/T_{max} data were tested for normality in frequency distribution with the Shapiro–Wilk test (Shapiro and Wilk 1965) at a significance threshold of 5% (Bahrenberg and Giese 1975). For the baseline period, regression and correlation analyses were used to test for trends in rainfall sums, T_{min} and T_{max} means and standard deviations of the parameters as a measure of dispersion (Bahrenberg and Giese 1975). The direction and strength of the trend was determined with the Pearson-product-moment correlation (Zimmermann-Janschitz 2014).

Monthly deviations of projected climate parameter data from the baseline were calculated using the differences between monthly means of future time periods and baseline values. These differences were tested for statistical significance using the Welch two-sample *t* test (Welch 1938) or the non-parametric Mann–Whitney *U* test (Rasch et al. 2010) depending on the outcome of the Shapiro–Wilk test. The null hypothesis, assuming no differences between baseline and projection climate means, was rejected at 5% probability of error (Bahrenberg and Giese 1975; Rasch et al. 2010).

To determine whether maize yields projected for the future time periods are significantly different from baseline yields, and whether yields projected for the four adaptation treatments differ significantly from those under baseline management, an analysis of variance (ANOVA) was computed, followed by Tukey's HSD as *post-hoc* test. The null hypothesis of no significant difference was rejected at alpha 5%.

Results

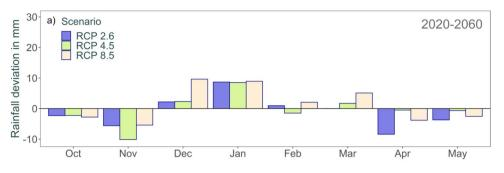
Patterns and trends in climate projections

Across RCPs, mean cumulative rainfall during the growing period in 2020–2060 did not deviate significantly from cumulative rainfall during the baseline period. During the growing season of 2061–2099, cumulative precipitation increased by 108 mm and 144 mm for RCP4.5 and RCP8.5, respectively, though only the increase under RCP8.5 was significant.

The monthly precipitation deviations are more heterogenous (Fig. 3). While none of the changes to the baseline period are statistically significant, noticeable remains the negative



Fig. 3 Growing season mean monthly rainfall deviations from the baseline (set to zero, solid line) for 2020–2060 (a) and 2061–2099 (b) using RCPs 2.6, 4.5 and 8.5



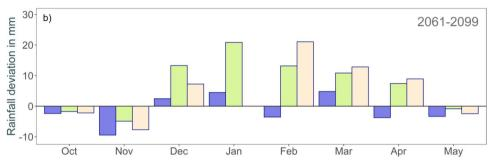


Table 1 Growing season mean minimum and maximum temperature deviations (T_{min} and T_{max}) from baseline to 2020–2060 and 2061–2099 for RCPs 2.6, 4.5 and 8.5

2020–2060	RCP 2.6	RCP 4.5	RCP 8.5
T_{\min}	+1.3	+1.8	+1.9
T_{max}	+1.1	+1.5	+1.7
2061-2099	RCP 2.6	RCP 4.5	RCP 8.5
T_{\min}	+1.4	+2.5	+4.0
T_{max}	+1.2	+2.0	+3.7

nature of monthly deviations for the beginning and end of the growing season, with an increase in the middle.

Temperatures in the projections showed a positive deviation from the baseline throughout the growing season. Generally, temperature increased from RCP 2.6 to RCP 4.5 to RCP 8.5 and between the first and second future simulation period (Table 1). Null hypotheses for the u test and t test were rejected for both $T_{\rm min}$ and $T_{\rm max}$ (p-value < 0.05), indicating significant differences of temperature between the baseline and future periods and scenarios.

Daily maximum temperatures for much of the simulation period are higher for the future projections compared to the baseline (Fig. 4). Nevertheless, even for the RCP 8.5 scenario and the 2061-2099 period, mean $T_{\rm max}$ did not cross the 35 °C.

Maize yield simulation

Baseline and future yields in Singida region

On the basis of the baseline and future climate data, we modelled the maize yields for the Singida region. The modelled

yields for the baseline period of 1980–2012 ranged from a minimum of 0.6 t ha⁻¹ to maximum 1.9 t ha⁻¹. The mean for the study area is 1.7 t ha⁻¹ (Fig. 5, Supplementary material Fig. A), well representing available average measured yield of 1.6 t ha⁻¹ reported in Singida between 2003 and 2010 (URT 2017c). However, the baseline yields are slightly higher than those outlined in the agricultural basic data where the average for the region lies at 1.1 t ha⁻¹ between 1996 and 2009 (URT 2004, 2005, 2010).

Averaged over the study area, mean future maize yields for all RCPs are significantly lower than for the baseline (Fig. 5, Supplementary material Fig. B). Negative deviations from the baseline average increase from RCP2.6 to RCP8.5 for both future time periods with the exception of RCP4.5 and RCP8.5 in the 2020–2060 period. However, there was no statistically significant difference within RCPs for the two future periods, except for RCP8.5, where maize yields were significantly lower for the 2061–2099 period (p-value < 0.05). Expressed as percentages, maize yields across the research area decline on average by 16% during 2020–2060 and by 20% during 2061–2099, with a range of +20 to -27% for the first period and +21 to -39% for the second period.

Management and cultivar adaptation as strategies for future periods

The projected decreasing maize yields caused by climate change require adaptation measures to compensate this loss. Our results show that maize yields for both future periods are projected to decline from the baseline yields, independent from the tested adaptation measures in both



Fig. 4 Mean daily maximum temperature for the 1980–2012 baseline and for 2020–2060 (a) and 2061–2099 (b) under the RCPs 2.6, 4.5 and 8.5

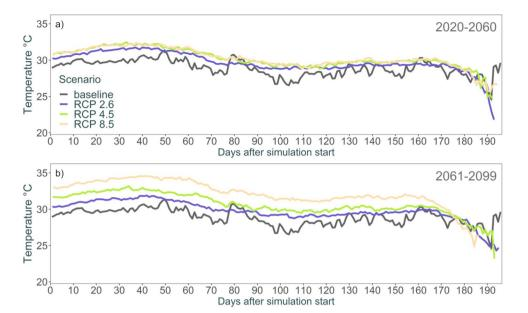
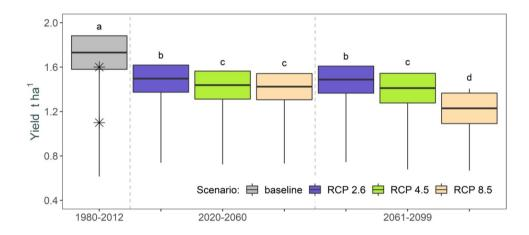


Fig. 5 Mean yield (*H612* cultivar) for the 1980–2012 baseline and for 2020–2060 and 2061–2099 under the RCPs 2.6, 4.5 and 8.5; boxes represent mean and standard deviations, lines minimum and maximum values; stars show observed yields of 1.6 t ha⁻¹ (URT 2017c) and 1.1 t ha⁻¹ (URT 2004, 2005, 2010); different letters indicate statistically different yields (p<0.05)



simulation periods (Fig. 6 showing 2020–2060). Within each RCP projection, there is no effect of either irrigation, mulching or additional fertilizer on the mean yield, i.e., all five treatments share at least one common letter for boxes of the same colour (Fig. 6). One exception is deficit irrigation under the RCP 8.5 scenario in 2020–2061 which slightly decreased mean yield compared to the baseline management setting. Only in some parts of the research area, maize yields are projected to increase more under enhanced nitrogen fertilization (15 N) and mulch application (MU), compared to unchanged management (NT).

Compared to the *H612* cultivar, *Situka* produces higher yields for all projections in 2020–2099 under baseline management settings (Fig. 7). While the maximum absolute reduction in yield is steeper for *Situka*, even under the RCP8.5 scenario in 2061–2099, it yields more than twice that of *H612*.

Potential yield-reducing mechanisms

Evaluation of the stress parameters showed that under baseline management settings, maize does not face any significant water stress during 2020–2099 that could affect either photosynthesis, expansion, partitioning or development. On a scale from 0 (no stress) to 1 (maximum stress), values remained well below 0.02 for all climate change scenarios and the two future periods. Similar holds for excess water stress. While excess water stress was higher than water stress throughout the maize growing period, here too, values remained low with peaking at below 0.1 on the same scale.

Nitrogen stress gradually increased from 90 days after planting and reached a maximum level of 0.2 at 100 days after planting. Earlier in the growing period, nitrogen stress remained at a fraction of the peak value.



Fig. 6 Mean yield deviation for maize (H612 cultivar) from baseline yields (set to zero, dotted line) amongst the four adaptation treatments: deficit irrigation (DI), full irrigation (FI), mulch application(MU) and nitrogen fertilization (15 N), and unchanged management (NT) for 2020-2060 under the RCPs 2.6, 4.5 and 8.5; boxes represent mean and standard deviation, and vertical lines the minimum and maximum values; different letters indicate statistically significant yield deviations (p < 0.05)

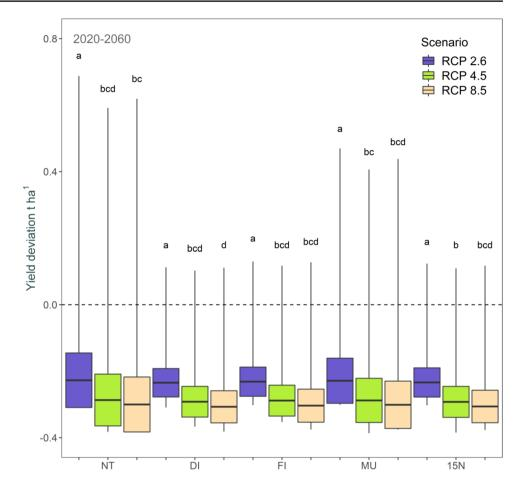
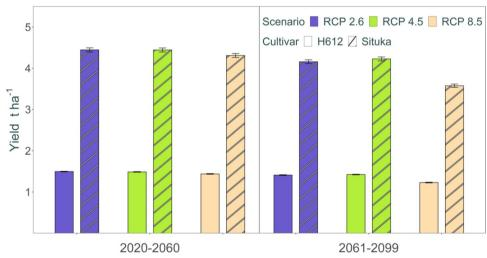


Fig. 7 Mean yields of *H612* and *Situka* cultivar for 2020–2060 and 2061–2099 under the RCPs 2.6, 4.5 and RCP 8.5 under baseline management; error bars indicate standard errors of yield estimates



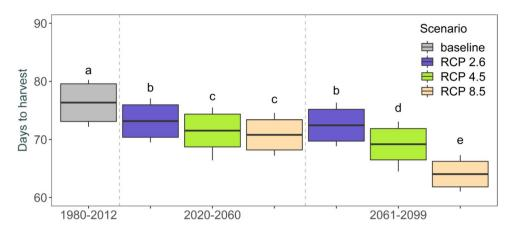
The number of days to harvest is projected to significantly decrease in the future time periods under all scenarios compared to the baseline (Fig. 8). While maize is harvested after an average of 76 days during 1980–2012, it will mature increasingly earlier during the 2020–2060 and the 2061–2099 period, and from RCP2.6 to RCP8.5 with the exception of RCP4.5 and 8.5 for 2020–2060.

Discussion

In this study, we were interested in assessing how future climate change will affect maize production in the Singida region of Tanzania, and which of selected crop



Fig. 8 Mean days to harvest (DTH) for the 1980–2012 baseline and for 2020–2060 and 2061–2099 under the RCPs 2.6, 4.5 and 8.5; boxes represent mean and standard deviation, lines minimum and maximum values; different letters indicate statistically different days to harvest (p < 0.05)



management and cultivar adaptation options will be effective for minimizing yield losses caused by climate change.

Simulated maize yields for the 1980–2012 baseline period of averaging 1.7 t ha⁻¹ were comparable to measured yields of 1.6 t ha⁻¹ reported for Singida between 2003 and 2010 (URT 2017c) while being slightly higher than the average of 1.1 t ha⁻¹ reported in the agricultural basis data between 1996 and 2009 (URT 2004, 2005, 2010). This difference can be associated with the recycling of seeds, a common on-farm seed management practice leading to diminishing yield over time (Nkonya and Mwangi 2004; Japhether et al. 2006; Westengen et al. 2014) and this study's focus on the more productive northern part of the region.

The projected change in maize yields for Singida ranging between +21 and -39% across all RCPs between 2060 and 2099 compares well with other findings. For example, Msongaleli et al. (2015) estimated a decline of -3.7 to -25.3% for Tanzania, and Arndt et al. (2012) a deviation of +6 to -37% for the region. On average, Singida maize yields declined by 16% in 2020–2060 and 20% in 2061–2099 compared to the 1980-2012 baseline.

Surprisingly, none of the tested management adaptation options significantly reduced maize yield losses in future climate scenarios (cp. Figure 6). This indicates that growing conditions for maize in the study area are changing in a way that cannot be buffered either by irrigation, mulching or increased fertilization. As it is typical for the region however, rainfall did not change significantly. For example, projected monthly rainfall amounts throughout the maize growing period from October to May do not deviate significantly from those of the baseline, and while cumulative precipitation is generally increasing, the increase is only significant for RCP 8.5 in 2061-2099. This lack of significance for changes in cumulative rainfall in the future periods is in line with other findings in the region. While rainfall increase is generally expected in East Africa and Tanzania (e.g. Shongwe et al. 2011; Anyah and Qiu 2012; Arndt et al. 2012; Niang et al. 2014), contradictory results from single climate models are a prominent feature in climate projection studies for the region (e.g. Hulme et al. 2001; Agrawala et al. 2003; Warszwaski et al. 2014).

On the other hand, a significant increase in minimum and maximum temperatures is projected from all GCMs under all three RCPs. The increase of minimum and maximum temperatures from the baseline to the future periods with a mean of $1.3-4.0\,^{\circ}\text{C}$ and $1.1-3.7\,^{\circ}\text{C}$ (cp. Tab. 1) is within the range of other climate projection studies in Tanzania (Tumbo et al. 2010; Msongaleli et al. 2015). The higher average deviations of T_{min} compared to those of T_{max} may indicate a decrease in diurnal temperature ranges (DTR) (Washington and Pearce 2012), which are associated with minor positive benefits for maize yields though the underlying mechanisms are not well understood (Lobell 2007).

Therefore, the lack of a positive effect of significant increase in rainfall (RCP8.5 2061-2099) on maize yields and the absence of water stress suggest that changes in temperature must be the main drivers of the projected decline in future maize yields. Higher minimum temperatures lead to higher plant respiration rates during the night, which can negatively affect biomass accumulation and crop yields (Hatfield et al. 2011). High-temperature stress in maize occurs mostly at temperatures above 35 to 40 °C (Tiwari and Yadav 2019; EL Sabagh et al. 2020), values that are not projected to be reached in Singida region (cp. Figure 4). However, optimum temperatures for most of the maize growth and phenological stages, especially for grain filling, will still be exceeded (Sánchez et al. 2014). Furthermore, increased mean temperatures accelerate plant development, which was indicated by the consecutive decrease in the number of days to maturity from 76 days during the baseline period to 64 days in 2061–2099 for RCP8.5 (cp. Figure 8). The 76 days to maturity are already quite short when compared to other maize cultivars used in Tanzania (Mourice et al. 2014). Still, maize in the future periods is projected to mature even faster. Faster phenological development potentially influences maize grain yields in two ways: first, less time is available for the plant to develop optimal leaf area, which decreases the amount of radiation that can be



intercepted, and the time of radiation interception is reduced due to the overall shortening of the duration of crop growth (Muchow et al. 1990); second, the reduced time available during the grain filling phase is decreasing the grain weight (Daynard et al. 1971). The decline in time to harvest therefore suggests that future maize yield in the study area will be limited by warmer temperatures, independent of effects of water availability (Harrison et al. 2011). It is therefore the temperature effect on maize growth and development that cannot be countered by an increase in irrigation, mulching or nitrogen fertilization.

In contrast to the tested management adaptation options that did not lead to any compensation of the projected negative future development of maize yields in the region, the simulations using the *Situka* cultivar (Fig. 7) show that there are significant differences in how well maize varieties are projected to perform under the described future climate conditions. Without going into detail about the traits which allow this particular cultivar to outperform *H612*, our results confirm the important role genetic resources and seed systems play in adapting maize cultivation in Tanzania and other regions of sub-Saharan Africa to future climate change (Cairns et al. 2013; Westengen and Brysting 2014).

Conclusion

The development, implementation and adoption of suitable adaptation measures to address future maize yield losses from climate change are important for preserving economic development and food availability in sub-Saharan Africa. In this study from the semi-arid Singida region of Tanzania, our results indicate that adaptation measures like increased use of fertilizer, mulch and irrigation advocated by the Agricultural Sector Development Programme will not offset yield reductions caused by climate change. Future climate stress is set to reduce days to harvest, with consequences on maize physiological development and yields. However, maize yields improved using a different cultivar suggesting that this is a promising area for increasing adaptation in smallholder farming.

Thus, this study demonstrates that crop model simulations may reveal physiological and phenological mechanisms driving maize yields under different climate scenarios, knowledge useful for improving maize traits and assessing alternative adaptation measures. Amongst others, future research on maize adaptation in Singida might be focused on the traits of cultivars that have the potential to perform well in a warmer future, taking into account the complex nature of seed systems in the region, where the lines between formal and informal systems are blurred, and improved varieties are used alongside farm saved and recycled seeds.

Supplementary Information The online version contains supplementary material available at https://doi.org/10.1007/s10113-021-01812-z.

Funding Open Access funding enabled and organized by Projekt DEAL.

Open Access This article is licensed under a Creative Commons Attribution 4.0 International License, which permits use, sharing, adaptation, distribution and reproduction in any medium or format, as long as you give appropriate credit to the original author(s) and the source, provide a link to the Creative Commons licence, and indicate if changes were made. The images or other third party material in this article are included in the article's Creative Commons licence, unless indicated otherwise in a credit line to the material. If material is not included in the article's Creative Commons licence and your intended use is not permitted by statutory regulation or exceeds the permitted use, you will need to obtain permission directly from the copyright holder. To view a copy of this licence, visit http://creativecommons.org/licenses/by/4.0/.

References

- Adhikari U, Nejadhashemi P, Woznicki SA (2015) Climate change and eastern Africa: a review of impact on major crops. Food Energy Secur 4:110–132. https://doi.org/10.1002/fes3.61
- Agrawala S, Moehner A, Hemp A, Van Aalst M, Hitz S et al (2003)
 Development and climate change in Tanzania: focus on Mount
 Kilimanjaro. OECD. http://www.oecd.org/dataoecd/47/0/21058
 838.pdf. Accessed 9 Feb 2018
- Anyah RO, Qiu W (2012) Characteristic 20th and 21st century precipitation and temperature patterns and changes over the Greater Horn of Africa. Int J Climatol 32:347–363. https://doi.org/10.1002/joc.2270
- Arndt C, Farmer W, Strzepek K, Thurlow J (2012) Climate change, agriculture and food security in Tanzania. Rev Dev Econ 16:378–393. https://doi.org/10.1111/j.1467-9361.2012.00669.x
- Bahrenberg G, Giese E (1975) Statistische Methoden und ihre Anwendung in der Geographie. B.G. Teubner, Stuttgart
- Basalirwa CPK, Odiyo JO, Mngodo RJ, Mpeta EJ (1999) The climatological regions of Tanzania based on the rainfall characteristics. Int J Climatol 19:69–80. https://doi.org/10.1002/(SICI)1097-0088(199901)19:1%3c69::AID-JOC343%3e3.0.CO;2-M
- Bidogeza JC, Hoogenboom G, Berensten PBM, de Graaff J, Oude Lansink AGJM (2012) Application of DSSAT crop models to generate alternative production activities under combined use of organic-inorganic nutrients in Rwanda. J Crop Improv 26:346– 363. https://doi.org/10.1080/15427528.2011.641140
- Brouwer C, Prins K, Heibloem M (1989) Irrigation water management. Irrigation scheduling. Training manual no. 4. Food and Agriculture Organization of the United Nations. Rome
- Burney JA, Naylor RL, Postel SL (2013) The case for distributed irrigation as a development priority in sub-Saharan Africa. PNAS 110:12513–12517. https://doi.org/10.1073/pnas.1203597110
- Cairns JE, Hellin J, Sonder K, Araus JL, MacRobert JF et al (2013)
 Adapting maize production to climate change in sub-Saharan Africa. Food Secur 5:345–360. https://doi.org/10.1007/s12571-013-0256-x
- Chorowicz J (2005) The East African rift system. J African Earth Sci 43:379–410. https://doi.org/10.1016/j.jafrearsci.2005.07.019
- Comas LH, Trout TJ, DeJonge KC, Zhang H, Gleason SM (2019) Water productivity under strategic growth stage-based deficit irrigation in maize. Agric Water Manag 212:433–440. https:// doi.org/10.1016/j.agwat.2018.07.015



- Cooper PJM, Dimes J, Rao KPC, Shapiro B (2008) Coping better with current climatic variability in the rain-fed farming systems of sub-Saharan Africa: an essential first step in adapting to future climate change? Agric Ecosyst Environ 126:24–35. https://doi.org/10.1016/j.agee.2008.01.007
- Corbeels M, Chirat G, Messad S, Thierfelder C (2016) Performance and sensitivity of the DSSAT crop growth model in simulating maize yield under conservation agriculture. Eur J Agron 76:41–53. https://doi.org/10.1016/j.eja.2016.02.001
- Daynard TB, Tanner JW, Duncan WG (1971) Duration of the grain filling period and its relation to grain yield in corn, Zea mays L. 1. Crop Sci 11:45–48. https://doi.org/10.2135/cropsci1971. 0011183x001100010015x
- Diao X, Hazell P, Thurlow J (2010) The role of agriculture in African development. World Dev 38:1375–1383. https://doi.org/10.1016/j.worlddev.2009.06.011
- Dijkshoorn K, van Engelen V (2003) Soil and terrain database for Southern Africa (SOTERSAF). ISRIC. www.isric.org. Accessed 15 Aug 2017
- Dunne JP, John JG, Shevliakova E, Stouffer RJ, Krasting JP et al (2013) GFDL's ESM2 global coupled climate–carbon earth system models. Part II: Carbon System Formulation and Baseline Simulation Characteristics. J Clim 26:2247–2267. https://doi.org/10.1175/ JCLI-D-12-00150.1
- EL Sabagh A, Hossain A, Aamir Iqbal M, Barutçular C, Islam MS et al (2020) Maize adaptability to heat stress under changing climate. In: Plant Stress Physiology. IntechOpen, pp 1–24
- Eyshi Rezaei E, Gaiser T (2017) ZEF-discussion papers on development policy No. 239 change in crop management strategies could double the maize yield in Africa
- Ezekiel O, Igbadun HE (2018) Water productivity of a maize crop under deficit irrigation scheduling using gravity drip system. PAT 12:161–172. https://doi.org/10.13140/RG.2.2.11547.77608
- Fischer G, Shah M, Tubiello NF, van Velhuizen H (2005) Socioeconomic and climate change impacts on agriculture. An integrated assessment, 1990–2080. Philos Trans R Soc B Biol Sci 360:2067–2083. https://doi.org/10.1098/rstb.2005.1744
- Food and Agriculture Organization of the United Nations (FAO) (eds) (2006) Food security and agricultural development in sub-Saharan Africa. FAO. http://www.fao.org/3/a-a0788e.pdf. Accessed 9 Feb 2018
- Food and Agriculture Organization of the United Nations (FAO) (eds) (2015) World reference base for soil resources 2014. International soil classification system for naming soils and creating legends for soil maps. FAO. http://www.fao.org/3/a-i3794e.pdf. Accessed 9 Feb 2018
- Gowing JW, Young MDB, Hatibu N, Mahoo HF, Rwehumbiza F et al (2003) Developing improved dryland cropping systems for maize in semi-arid Tanzania. Part II. Use of a model to extrapolate and add value to experimental results. Exp Agric 39:293–306. https://doi.org/10.1017/S0014479703001297
- Greaves GE, Wang YM (2017) Identifying irrigation strategies for improved agricultural water productivity in irrigated maize production through crop simulation modelling. Sustainability 9:17. https://doi.org/10.3390/su9040630
- Gude VK (2016) Simulation of agronomic practices for Southern Highlands of Tanzania using DSSAT CERES-maize model. In: Direk M (ed) 3rd International Conference on Sustainable Agriculture and Environment. Proceedings Book. Warsaw, pp 527–531
- Han E, Ines A, Koo J (2015) Global high-resolution soil profile database for crop modelling applications. Harvard Dataverse. https:// doi.org/10.7910/DVN/1PEEY0.Accessed14Aug2017
- Harrison L, Michaelsen J, Funk C, Husak G (2011) Effects of temperature changes on maize production in Mozambique. Clim Res 46:211–222. https://doi.org/10.3354/cr00979

- Hatfield JL, Boote KJ, Kimball BA, Ziska LH, Izaurralde RC et al (2011) Climate impacts on agriculture: implications for crop production. Agron J 103:351–370. https://doi.org/10.2134/agron i2010.0303
- Hecklau HK (1978) Agrargeographie Ostafrika. Kenya, Uganda, Tanzania. Borntraeger, Berlin
- Hempel S, Frieler K, Warszawski L, Schewe J, Piontek F (2013) Bias corrected GCM input data for ISI-MIP fast track. GFZ Data Service. https://doi.org/10.5880/PIK.2016.001.Accessed14Aug2017
- Hillocks RJ (2014) Addressing the yield gap in Sub-Saharan Africa.
 Outlook Agric 43:85–90. https://doi.org/10.5367/oa.2014.0163
- Hoogenboom G, Porter CH, Shelia V, Boote KJ, Singh U et al (2017) Decision support system for agrotechnology transfer (DSSAT) version 4.7 (www.DSSAT.net). DSSAT Found
- Hourdin F, Foujols M-A, Codron F, Guemas V, Dufresne J-L et al (2013) Impact of the LMDZ atmospheric grid configuration on the climate and sensitivity of the IPSL-CM5A coupled model. Clim Dyn 40:2167–2192. https://doi.org/10.1007/s00382-012-1411-3
- Hulme M, Doherty R, Ngara T, New M, Lister D (2001) African climate change: 1900–2100. Clim Res 17:145–168. https://doi.org/10.3354/cr017145
- Igbadun HE, Salim BA, Tarimo AKPR, Mahoo HF (2008) Effects of deficit irrigation scheduling on yields and soil water balance of irrigated maize. Irrig Sci 27:11–23. https://doi.org/10.1007/ s00271-008-0117-0
- Iversen T, Bentsen M, Bethke I, Debernard JB, Kirkevåg A et al (2013) The Norwegian earth system model, NorESM1-M – Part 2: Climate response and scenario projections. Geosci Model Dev 6:389–415. https://doi.org/10.5194/gmdd-5-2933-2012
- Japhether W, Groote HDE, Lawrence M, Kengo D, Mohammed L (2006) Recycling hybrid maize varieties: is it backward practice or innovative response to adverse conditions in Kenya? Int Assoc Agric Econ Conf 18 Annual Meeting Queensland, Australia. https://doi.org/10.22004/ag.econ.25726
- Johnson CW, Byergo KM, Fleuret P, Simmons E, Wasserman G (1980) A.I.D. project impact evaluation report 2. Kitale maize: limites of success. Agency for International Development
- Jones CA, Kiniry JR, Dyke PT (1986) CERES-Maize: a simulation model of maize growth and development. Texas A & M University Press, Texas
- Jones CD, Hughes JK, Bellouin N, Hardiman SC, Jones GS et al (2011) The HadGEM2-ES implementation of CMIP5 centennial simulations. Geosci Model Dev 4:543–570. https://doi.org/10.5194/gmd-4-543-2011
- Jones JW, Hoogenboom G, Porter CH, Boote KJ, Batchelor WD et al (2003) The DSSAT cropping system model. Eur J Agron 18:235–265. https://doi.org/10.1016/s1161-0301(02)00107-7
- Lana MA, Vasconcelos ACF, Gornott C, Schaffert A, Bonatti M et al (2017) Is dry soil planting an adaptation strategy for maize cultivation in semi-arid Tanzania? Food Secur. https://doi.org/10.1007/s12571-017-0742-7
- Lema MA, Majule AE (2009) Impacts of Climate change, variability and adaptation strategies on agriculture in semi arid areas of Tanzania. The case of Manyoni District in Singida Region, Tanzania. Afr J Environ Sci Technol 3:206–218. https://doi.org/10.5897/AJEST09.099
- Liu DL, Zeleke KT, Wang B, Macadam I, Scott F et al (2017) Crop residue incorporation can mitigate negative climate change impacts on crop yield and improve water use efficiency in a semiarid environment. Eur J Agron 85:51–68. https://doi.org/10.1016/j.eia.2017.02.004
- Lobell DB (2007) Changes in diurnal temperature range and national cereal yields. Agric for Meteorol 145:229–238. https://doi.org/10.1016/j.agrformet.2007.05.002



- Luhunga PM (2017) Assessment of the impacts of climate change on maize production in the southern and western highlands sub-agro ecological zones of Tanzania. Front Environ Sci 5:1–16. https://doi.org/10.3389/fenvs.2017.00051
- Macauley H, Ramadjita T (2015) An action plan for African agricultural transformation. Cereal crops: rice, maize, millet, sorghum, wheat. AFDB. https://www.afdb.org/fileadmin/uploads/afdb/Documents/Events/DakAgri2015/Cereal_Crops-_Rice__Maize__Millet__Sorghum__Wheat.pdf. Accessed 13 Feb 2018
- Mfwango LH, Tripathi SK, Pranuthi G, Dubey SK, Gubey VK (2018)
 Application of decision support system for agro technology transfer (DSSAT) to simulate agronomic practices for cultivation of maize in southern highland of Tanzania. Agric Sci 09:910–923. https://doi.org/10.4236/as.2018.97063
- Moradi R, Koocheki A, Nassiri Mahallati M, Mansoori H (2013) Adaptation strategies for maize cultivation under climate change in Iran: irrigation and planting date management. Mitig Adapt Strateg Glob Chang 18:265–284. https://doi.org/10.1007/ s11027-012-9410-6
- Moss RH, Edmonds JA, Hibbard KA, Manning MR, Rose SK et al (2010) The next generation of scenarios for climate change research and assessment. Nature 463:747–756. https://doi.org/ 10.1038/nature08823
- Mourice SK, Rweyemamu CL, Tumbo SD, Amuri N (2014) Maize cultivar specific parameters for decision support system for agrotechnology transfer (DSSAT) application in Tanzania. Am J Plant Sci 5:821–833. https://doi.org/10.4236/ajps.2014.56096
- Msongaleli BM, Rwehumbiza F, Tumbo SD, Kihupi N (2015) Impacts of climate variability and change on rainfed sorghum and maize: implications for food security policy in Tanzania. J Agric Sci 7:124–142. https://doi.org/10.5539/jas.v7n5p124
- Muchow RC, Sinclair TR, Bennett JM (1990) Temperature and solar radiation effects on potential maize yield across locations. Agron J 82:338–343. https://doi.org/10.2134/agronj1990.0002196200 8200020033x
- Murthy VRK (2004) Crop growth modeling and its applications in agricultural meteorology. WMO. http://www.wmo.int/pages/prog/wcp/agm/publications/AGM8_en.php. Accessed 13 Feb 2018
- Niang I, Ruppel OC, Abdrabo MA, Essel A, Lennard C et al (2014)
 Africa. In: Climate change 2014: impacts, adaptation, and vulnerability. Part B: Regional Aspects. Contribution of Working
 Group II to the Fifth Assessment Report of the Intergovernmental Panel on Climate Change [Barros VR, Field CB, Dokken DJ,
 Mastrandrea MD, Mach KJ, Bilir TE, Chatterjee M, Ebi KL,
 Estrada YO, Genova RC, Girma B, Kissel ES, Levy AN, MacCracken S, Mastrandrea PR, White LL (eds.)]. Cambridge University Press, Cambridge, and New York, pp 1199–1265
- Nkonya E, Mwangi W (2004) The economic rationale of recycling hybrid seeds in Northern Tanzania. EAJRD 20:113–124. https://doi.org/10.4314/eajrd.v20i1.28358
- Organisation for Economic Co-operation and Development / Food and Agriculture Organization of the United Nations (OECD/FAO) (eds) (2016) Agriculture in Sub-Saharan Africa. Prospects and challenges for the next decade. In: OECD/FAO (eds) Agricultural Outlook 2016–2025. OECD Publishing, Paris, pp 59–93
- Pachauri R, Meyer E (eds) (2014) Climate change 2014: Synthesis report. Contribution of Working Groups I, II and III to the Fifth Assessment Report of the Intergovernmental Panel on Climate Change. IPCC, Geneva, p 151
- Pauw K, Thurlow J (2011) Agricultural growth, poverty, and nutrition in Tanzania. Food Policy 36:795–804. https://doi.org/10.1016/j. foodpol.2011.09.002
- Qin W, Hu C, Oenema O (2015) Soil mulching significantly enhances yields and water and nitrogen use efficiencies of maize and wheat: a meta-analysis. Sci Rep 5:1–13. https://doi.org/10.1038/srep16210

- R Core Team (2017) A language environment for statistical computing. R. http://www.r-project.org/about.html. Accessed 25 Jun 2017
- Randall DA, Wood RA, Bony S, Colman R, Fichefet T et al (2007)
 Cilmate models and their evaluation. In: Climate Change 2007:
 The Physical Science Basis. Contribution of Working Group I to the Fourth Assessment Report of the Intergovernmental Panel on Climate Change [Solomon S, Qin D, Manning M, Chen Z, Marquis M, Averyt KB, Tignor M, Miller HL (eds.)]. Cambridge University Press, Cambridge, and New York
- Rao KPC, Sridhar G, Mulwa RM, Kilavi MN, Esilabla A et al (2015) Impacts of climate variability and change on agricultural systems in East Africa. In: Hillel D, Rosenzweig C (eds) Handbook of climate change and agroecosystems. The Agricultural model intercomparison and improvement project. Integrated crop and economic assessment. Part 2. Imperial College Press, London, pp 75–124
- Rasch B, Hofmann W, Friese M, Naumann E (2010) Quantitative Methoden 1. Einführung in die Statistik für Psychologen und Sozialwissenschaftler, 3rd edn. Springer, Berlin. Heidelberg
- Regional Center for Mapping of Resources for Development (RCMRD) (2015) Tanzania land cover 2010. Scheme II. RCMRD. http://servirportal.rcmrd.org/layers/servir%3Atanzania_landcover_2010_scheme_ii. Accessed 19 Jun 2017
- Rowhani P, Lobell DB, Linderman M, Ramankutty N (2011) Climate variability and crop production in Tanzania. Agric for Meteorol 151:449–460. https://doi.org/10.1016/j.agrformet.2010.12.002
- Sánchez B, Rasmussen A, Porter JR (2014) Temperatures and the growth and development of maize and rice: a review. Glob Chang Biol 20:408–417. https://doi.org/10.1111/gcb.12389
- Saseendran SA, Ahuja LR, Nielsen DC, Trout TJ, Ma L (2008) Use of crop simulation models to evaluate limited irrigation management options for corn in a semiarid environment. Water Resour Res 44 https://doi.org/10.1029/2007WR006181
- Sepaskhah AR, Afshar-Chamanabad H (2002) Determination of infiltration rate for every-other furrow irrigation. Biosyst Eng 82:479–484. https://doi.org/10.1006/bioe.2002.0088
- Shapiro SS, Wilk MB (1965) An analysis of variance test for normality.

 Complete Samples Biometrika Trust 52:591–611. https://doi.org/10.2307/2333709
- Sharda V, Gowda PH, Marek G, Kisekka I, Ray C et al (2019) Simulating the impacts of irrigation levels on soybean production in Texas high plains to manage diminishing groundwater levels. J Am Water Resour Assoc 55:56–69. https://doi.org/10.1111/1752-1688.12720
- Shemdoe RS, Van Damme P, Kikula IS (2009) Increasing crop yield in water scarce environments using locally available materials: an experience from semi-arid areas in Mpwapwa District, central Tanzania. Agric Water Manag 96:963–968. https://doi.org/10.1016/j.agwat.2009.01.007
- Shetto R, Owenya M (2007) Conservation agriculture as practised in Tanzani. Conservation agriculture in Africa series. African Conservation Tillage Network, Centre de Coopération Internationale de Recherche Agronomique pour le Développement, Food and Agriculture Organization of the United Nations. Nairobi
- Shongwe ME, van Oldenborgh GJ, van den Hurk B, van Aalst M (2011)
 Projected changes in mean and extreme precipitation in Africa
 under global warming Part II: East Africa. J Clim 24:3718–3733.
 https://doi.org/10.1175/2010
- The United Republic of Tanzania (URT) (eds) (2004) Agricultural basic data 1996/76–2002/03/04. URT. http://www.kilimo.go.tz/index.php/en/resources/category/statistics/P10. Accessed 17 Jan 2017
- The United Republic of Tanzania (URT) (eds) (2005) Agricultural basic data 1998/1999 2004/2005. URT. http://www.kilimo.go.



- tz/index.php/en/resources/category/statistics. Accessed 17 Nov 2017
- The United Republic of Tanzania (URT) (eds) (2006) Soils of Tanzania and their potential for agricultural development. Draft Report. URT. www.kilimo.go.tz/maps/Soils_of_Tanzania.doc. Accessed 13 Feb 2018
- The United Republic of Tanzania (URT) (eds) (2010) Agricultural basic data 2005/2006–2009/2010. URT. http://www.kilimo.go.tz/index.php/en/resources/view/ agriculture-basic-data-2005–2006–2009–2010. Accessed 17 Nov 2017
- The United Republic of Tanzania (URT) (eds) (2012) National sample census of agriculture 2007/2008. Volume Vm. Regional report Singida Region. URT. http://harvestchoice.org/sites/default/files/downloads/publications/Tanzania_2007-8_Vol_5m.pdf. Accessed 13 Feb 2018
- The United Republic of Tanzania (URT) (eds) (2015) Intended Nationally Determed Contributions (INDCs). Second National Communication Report. http://https://www4.unfccc.int/sites/ndcstaging/PublishedDocuments/The%20United%20Republic%20of%20Tanzania%20First%20NDC/The%20United%20Republic%20of%20Tanzania%20First%20NDC.pdf. Accessed 13 Feb 2018
- The United Republic of Tanzania (URT) (eds) (2016) 2014 / 15 annual agricultural sample survey report. URT. http://https://www.nbs.go.tz/nbs/takwimu/Agriculture/Annual_Agricultural_Sample_Survey_Report2014_15.pdf. Accessed 13 Feb 2018
- The United Republic of Tanzania (URT) (eds) (2017a) Agricultural sector development progamme phase II (ASDP II). http://www.kilimo.go.tz/index.php/en/resources/view/agricultural-sector-development-programme-phase-ii-asdp-ii. Accessed 18 Mar 2019. https://www.nbs.go.tz/nbs/takwimu/Agriculture/Annual_Agricultural_Sample_Survey_Report2014_15.pdf. Accessed 13 Feb 2018
- The United Republic of Tanzania (URT) (eds) (2017b) Climate-smart agriculture guideline. http://www.kilimo.go.tz/uploads/regulations/National_CSA_Guideline.pdf. Accessed 15 Mar 2020
- The United Republic of Tanzania (URT) (eds) (2017c) Farm yield data Singida region. Accessed 13 Feb 2018
- The United Republic of Tanzania (URT) (eds) (2017d) Singida socioeconomic profile, 2015. http://www.singida.go.tz/storage/app/ uploads/public/59a/431/dc1/59a431dc167e2754571355.pdf. Accessed 15 Mar 2020
- The World Bank (2018) Agriculture, value added. The World Bank. https://data.worldbank.org/indicator/NV.AGR.TOTL.ZS. Accessed 13 Feb 2018
- Thorburn PJ, Boote KJ, Hargreaves JNG, Poulton PL, Jones JW (2015)
 A new protocol-driven approach for regional integrated assessments. In: Hillel D, Rosenzweig C (eds) Handbook of climate change and agroecosystems. The Agricultural model intercomparison and improvement project. Integrated crop and economic assessment. Part 1. Imperial College Press, London, pp 79–99
- Thornton PK, Jones PG, Alagarswamy G, Andresen J, Herrero M (2010) Adapting to climate change. Agricultural system and household impacts in East Africa. Agric Syst 103:73–82. https://doi.org/10.1016/j.agsy.2009.09.003
- Thurlow J, Wobst P (2003) Poverty-focused social accounting matrices for Tanzania. IFPRI. http://www.ifpri.org/publication/poverty-focused-social-accounting-matrices-tanzania. Accessed 13 Feb 2018

- Tiwari YK, Yadav SK (2019) High temperature stress tolerance in maize (Zea mays L.): physiological and molecular mechanisms. J Plant Biol 62:93–102. https://doi.org/10.1007/s12374-018-0350-x
- Tumbo SD, Mpeta E, Tadross M, Kahimba FC, Mbillinyi BP et al (2010) Application of self-organizing maps technique in down-scaling GCMs climate change projections for Same, Tanzania. Phys Chem Earth 35:608–617. https://doi.org/10.1016/j.pce. 2010.07.023
- United Nations Framework Convention on Climate Chnage (UNFCCC) (2019) United Nations Climate Change Annual Report 2018.

 Bonn
- United States Agency for International Development (USAID) (eds) (2010) Staple food value chain analysis. Country report Tanzania. USAID. http://pdf.usaid.gov/pdf_docs/pa00jxx8.pdf. Accessed 13 Feb 2018
- Warszwaski L, Frieler K, Huber V, Piontek F, Serdeczny O et al (2014)
 The inter-sectoral impact model intercomparison project (ISI-MIP). Project framework. Proc Natl Acad Sci U S A 111:3228–3232. https://doi.org/10.1073/pnas.1312330110
- Washington R, Pearce H (2012) Climate change in east African agriculture: recent trends, current projections, crop-climate suitability, and prospects for improved climate model information. CCAFS. https://assets.publishing.service.gov.uk/media/57a08aae40f0b65 2dd000846/Crop_Climate_Model_Information_3_EastAfrica.pdf. Accessed 13 Feb 2018
- Watanabe S, Hajima T, Sudo K, Nagashima T, Takemura T et al (2011) MIROC-ESM 2010: model description and basic results of CMIP5-20c3m experiments. Geosci Model Dev 4:845–872. https://doi.org/10.5194/gmd-4-845-2011
- Weedon GP, Balsamo G, Bellouin N, Gomes S, Best MJ et al (2014)
 The WFDEI meteorological forcing data set: WATCH Forcing
 data methodology applied to ERA-Interim reanalysis data. Water
 Resour Res 50:7505–7514. https://doi.org/10.1002/2014WR0156
- Welch BL (1938) The significance of the difference between two means when the population variances are unequal. Biometrika 29:350–362. https://doi.org/10.1093/biomet/29.3-4.350
- Westengen OT, Brysting AK (2014) Crop adaptation to climate change in the semi-arid zone in Tanzania: the role of genetic resources and seed systems. Agric Food Secur 3:3. https://doi.org/10.1186/2048-7010-3-3
- Westengen OT, Ring KH, Berg PR, Brysting AK (2014) Modern maize varieties going local in the semi-arid zone in Tanzania. BMC Evol Biol 14:1–12. https://doi.org/10.1186/1471-2148-14-1
- Zech W, Schad P, Hintermaier-Erhard G (2014) Böden der Welt. Ein Bildatlas, 2nd edn. Springer, Berlin. Heidelberg
- Zimmermann-Janschitz S (2014) Statistik in der Geographie. Eine Exkursion durch die desktiptive Statistik. Springer, Berlin. Heidelberg

Publisher's note Springer Nature remains neutral with regard to jurisdictional claims in published maps and institutional affiliations.

